

## Building the U.S. Marine Energy Roadmap Strategy Summit

October 19<sup>th</sup> 2021



#### Agenda: Building the U.S. Marine Energy Roadmap Strategy Summit

1:00 – 1:15 p.m.	Welcome, Paul Gay, co-chair, NHA Marine Energy Council	
1:15 – 2:15 p.m.	Understanding Where the Sector Is Now	
	Partner Presentations by:	
	DOE Multi-Year Marine Energy Program Plan - Hoyt Battey, Market Acceleration and Deployment Program Manager, Wind and Water Power Technologies Office	
	Marine Energy Resource Assessment - Levi Kilcher, Researcher IV-Mechanical Engineering, NREL	
	Reducing Environmental Risk - Andrea Copping, Senior Researcher, PNNL	
	How to get on par with offshore wind - Mike Lawson, Researcher V-Mechanical Engineering, NREL / Bob Thresher, Emeritus Researcher, NREL	
2:15 – 2:30 pm	Break	
2:30 -2:45 pm	Review of Commercialization Strategy for Marine Energy and Its Major Takeaways	
2:45 – 3:15 pm	Breakout 1: PATHWAY TO WHERE?	
3:15 – 3:45 pm	Discussion	
3:45 – 4:00 pm	Review Industry Priorities Work Product	
4:00 -4:30 pm	Breakout 2: HOW DO WE GET THERE?	
4:30 – 4:50 pm	Discussion	
4:50 – 5:00 pm	Adjourn	

### WPTO Multi-Year Program Plan Update (now Strategic Plan)



Office of ENERGY EFFICIENCY & RENEWABLE ENERGY

WATER POWER TECHNOLOGIES OFFICE

## **WPTO Strategic Plan and Multi-Year Program Plan**

#### **Timeline:**

- Began development in 2015/2016!
- Posted several Requests for Information (RFIs), received lots of good feedback.
- Development largely paused from 2017-2020.
- Began work again towards end of the Trump Administration.
- Energy Act of 2020 (Title 3, Subtitle A, Sec. 3001), now requires DOE to deliver a WPTO Strategic Plan by December 2021.
- Plan is to release the Plan as "Draft Final", and host listening/feedback sessions.



Multi-Year

**Program Plan** 

August 2020

### WPTO Strategic Plan & MYPP

- **1.** EXECUTIVE SUMMARY (11 pages): Highlights major areas of benefit from Water Power R&D, and high-level overview of Programs, Activity Areas, and Goals
- 2. WATER POWER TECHNOLOGIES OFFICE OVERVIEW (7 pages): Congressional Authorization; Mission, Values, and Structure; Budget; Funding Mechanisms; Assessing Performance and Evaluating Success;
- 3. HYDROPOWER AND MARINE ENERGY PROGRAM OVERVIEWS (17 pages): Challenges and Approaches; Program Goals and Objectives; Program Logic Model;
- 4. MYPP TECHNICAL ADDENDUMS (108 pages): Activity and Sub-Activity Area Details, Performance Goals, Follow-on Objectives; Strategic Partnerships and Crosscutting Activities



WATER POWER TECHNOLOGIES OFFICE

## Multi-Year Program Plan

August 2020

### **New Upfront Framing on the Value of Marine Energy**

- 1. There are near-term opportunities in high-energy-cost remote and distributed communities
  - Focusing on community-centric needs in the iterative technology development and demonstration cycle is increasingly important.
- 2. There is also significant deployment potential out to 2050 <u>and beyond</u>
  - Even technologies that do not have huge commercial potential on the scale of other renewables in the next one to two decades can still play impactful roles in the longer-term. Models show that to meet long-term 2050 goals, deployment of renewables will need to continue accelerating past 2040, beyond already very large deployment levels prior.
  - Potential for tens of GW of deployment along densely populated coasts, and marine energy technologies utilize different materials, manufacturing and supply chains than other renewables.
  - Marine energy resources are also highly predictable, and in many places their potential generation profiles are complementary to other renewables.
  - U.S. energy needs will continue to grow after 2050, and many more renewables will still likely need to be deployed throughout the second half of the century.
  - Even if U.S. decarbonization goals are achieved on-time, other parts of the world may still have much more to do, and marine renewables may be the best options in many places.

### New Upfront Framing on the Value of Marine Energy (continued)

- **3.** In addition to long-term energy goals, marine energy technology development also directly supports and engages Blue Economy priorities that will be important for the nation.
  - Building sustainable aquaculture systems and dramatically expanding data collection from our oceans
  - Options for marine-powered renewable fuels production, potential pathways for decarbonization the maritime transportation sector
  - Supporting new science around utilization the oceans as environmentally appropriate sinks for carbon
  - Options for coastal desalination will also become increasingly important given climate pressures
- 4. Investments in STEM and foundational research capacity at universities and other research organizations can support broader innovations and growth across important Blue Economy sectors and lay the groundwork for a robust set of future marine energy-focused U.S. industries.

#### **Mission and Activity Areas**

#### MARINE ENERGY PROGRAM MISSION

Conduct transformative early-stage research that advances the development of reliable, cost-competitive marine energy technologies and reduces barriers to technology deployment.

FOUNDATIONAL R&D	TECHNOLOGY-SPECIFIC SYSTEM DESIGN AND VALIDATION	REDUCING BARRIERS TO TESTING
Drive early-stage R&D on components, controls, manufacturing, and materials; develop and validate numerical modeling tools; improve resource assessments and characterizations; develop quantitative metrics to evaluate devices' potential.	Validate performance and reliability of marine energy systems through prototype testing, including in-water testing, for grid-scale, power at sea, and resilient coastal community markets.	Enable access to open-water, grid- connected, and non-grid connected testing facilities; support environmental monitoring technologies, tools, and data collection to understand potential environmental risks and reduce costs.

#### DATA ACCESS, ANALYTICS, AND WORKFORCE DEVELOPMENT

Improve access to and use of data, tools, and science, technology, engineering, and (STEM) resources to increase awareness of marine energy technology advances and lessons learned; reduce cost, time, and uncertainty for marine energy permitting; and develop a skilled marine energy workforce.

#### • FY22–25 Research Priorities:

 Highlights main efforts the program intends to support within a sub-activity to achieve shorter-term performance goals and follow-on objectives. A flow diagram will illustrate the timing and sequencing of major areas of work.

#### • Shorter-Term Performance Goals (2022-2025):

- Highlights certain significant outputs or products within each of the 4 Activity areas that are expected within the next five years
- Key results and performance goals are critical to achieving the program's 2026-2030 objectives
- Not intended to be comprehensive and may not include every output produced within the timeframe.

#### • Follow-on Objectives (2025-2030):

- Short-term outcomes that the program aims to achieve by 2030, resulting from the successful completion of the 2022-2025 Key Results and Performance Goals
- Follow-on objectives logically lead to longer-term outcomes and ultimate impacts defined in the program's logic model

## Thanks!



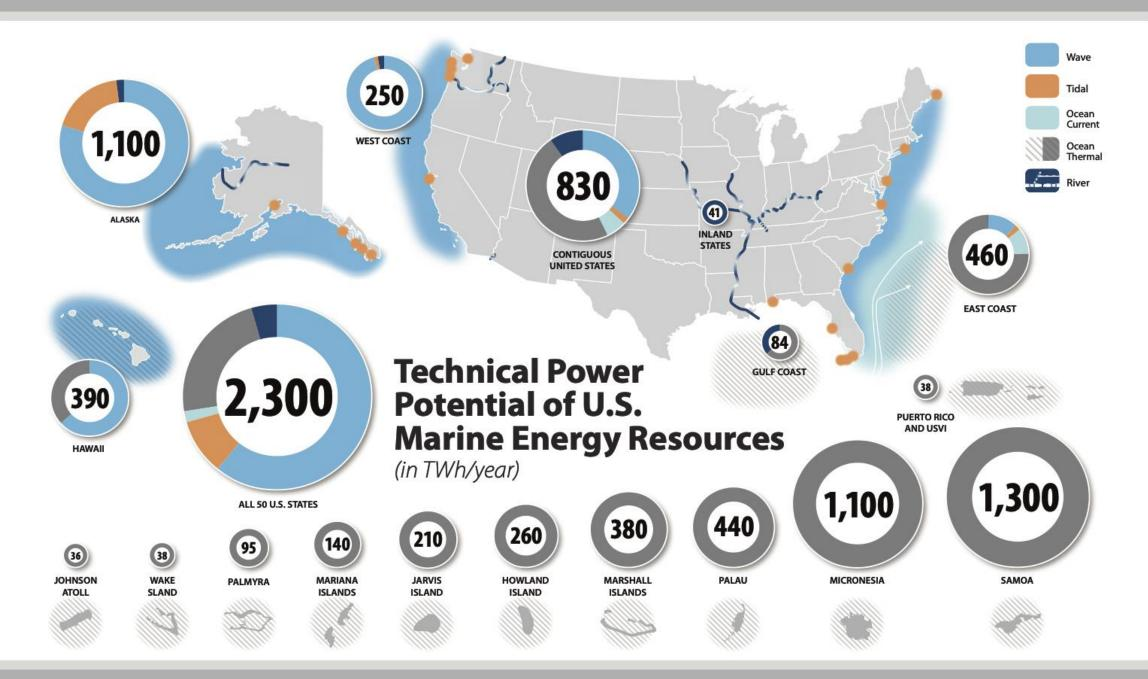
Office of ENERGY EFFICIENCY & RENEWABLE ENERGY

WATER POWER TECHNOLOGIES OFFICE



## The U.S Marine Energy Resource

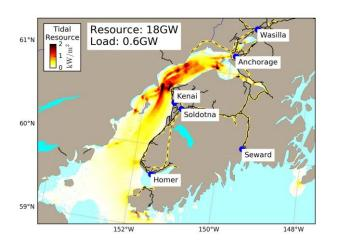
Levi Kilcher Clean Currents — October 19, 2021



Kilcher, Fogarty, Lawson. 2021. Marine Energy in the United States: An Overview of Opportunities. NREL/TP-5700/78773.

## Current energy R&D priority: Cook Inlet & Florida Current pilot projects to demonstrate commercial viability

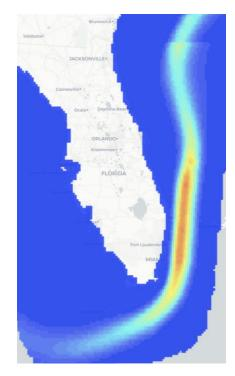
#### **Cook Inlet**





- Multi-GW tidal resource (35% of national total)
- Adjacent to transmission to 70% of AK population
- NREL-led resource measurements this summer!
- Space for large pilot area to test multiple technologies
- Near-term e-fuel production by providing power to existing infrastructure

#### Florida Current



- ~20 GW of resource (200 TW-h/year)
- Ocean current turbines can produce baseload power → 2-4x capacity factor of other renewables
- Technologies developed for Florida current could be exported and deployed globally
- Challenge Located 12-20 miles offshore in 250-450 meters of water

#### Starts with 10MW+ pilot project now!

## Marine Energy Standards — IEC TC114

## Wave, Tidal, River, OTEC

- Terminology
- Design Requirements
- Loads Measurement
- Technology Qualification
- Moorings
- Power Quality
- Acoustic Characterization
- Power Performance
- Resource Assessment



## Resource Assessment & Site Characterization

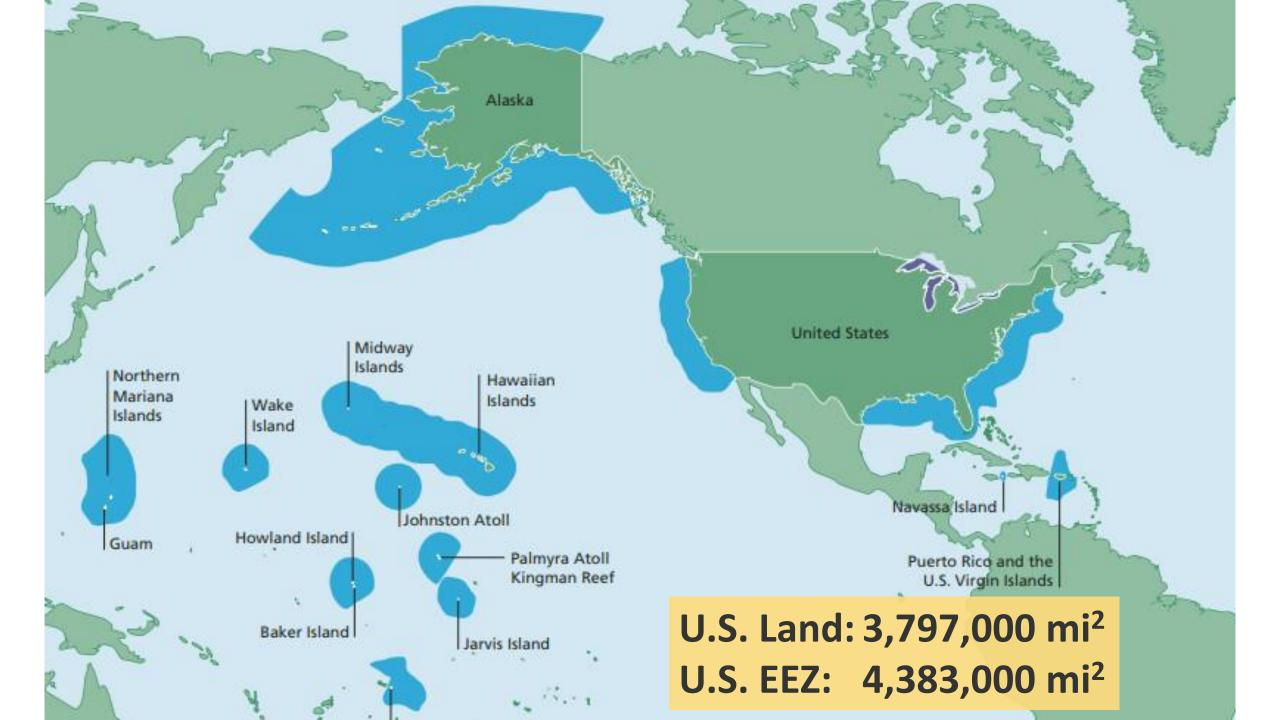
## Loads Measurement & Materials R&D













#### Reducing Environmental Risk: What we know, what we don't know, and how it affects permitting

MEC Roadmapping Workshop October 19<sup>th</sup> 2021

Andrea Copping
Pacific Northwest National Laboratory



Pacific Northwest National Laboratory What needs to be done to move permitting forward?

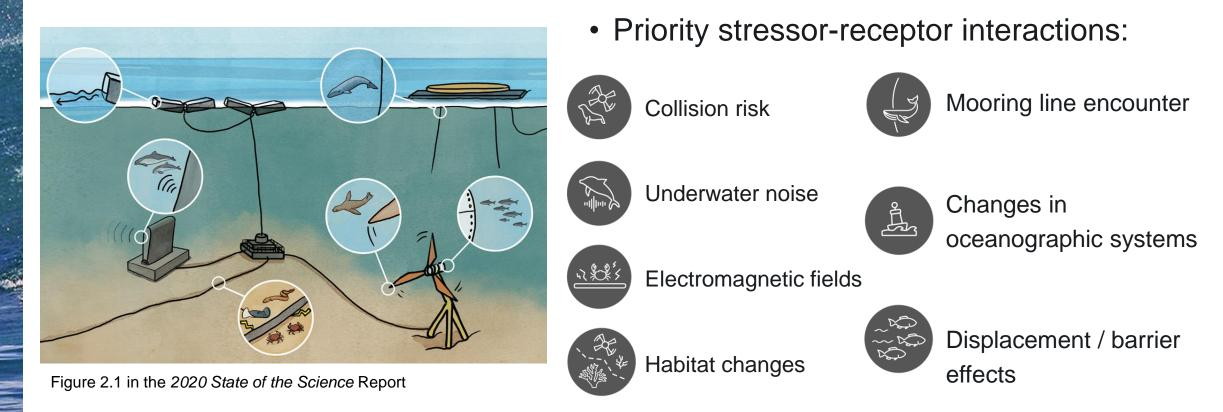
Goal: Create smoother, more efficient, and replicable regulatory pathways

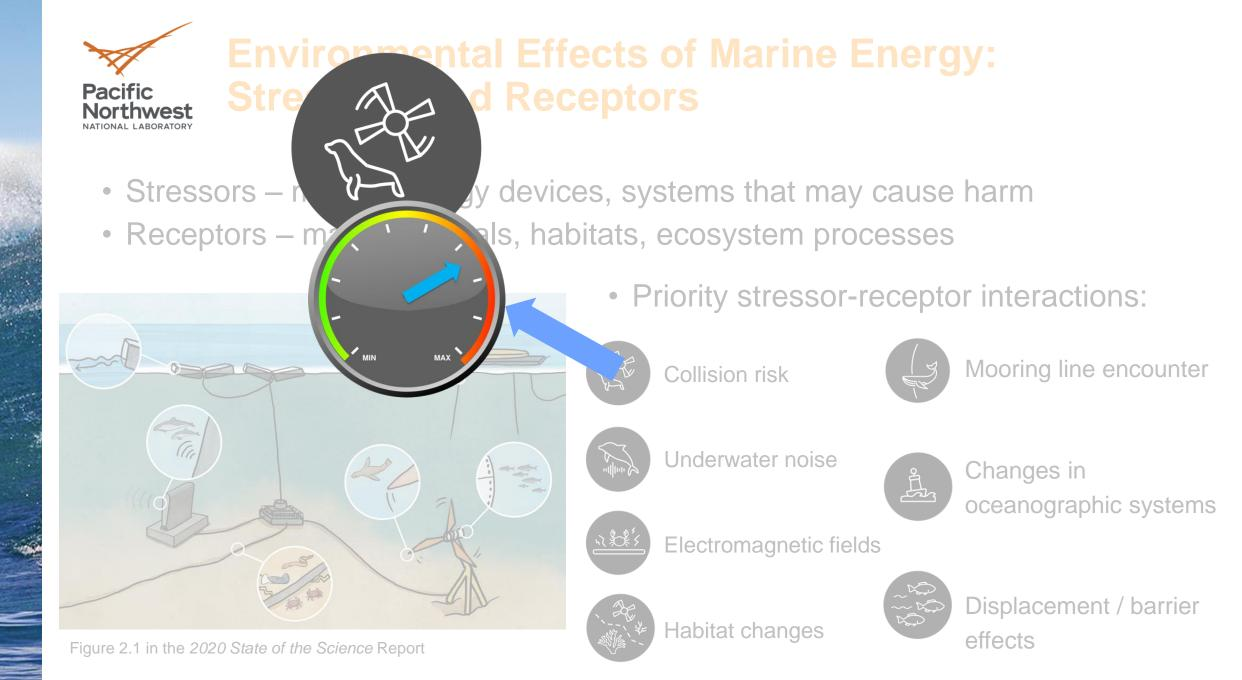
#### Steps:

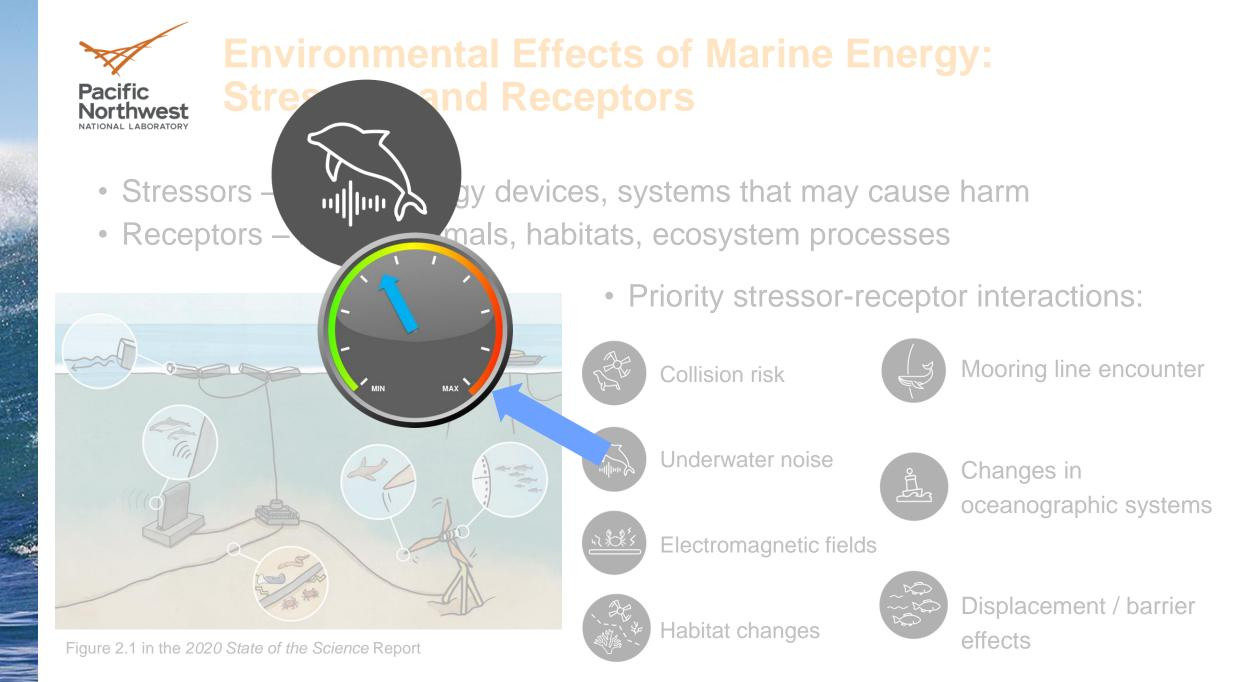
- 1. Apply what we know to permitting
  - Providing information in an accessible and appropriate format
  - Take into account new regulators
- 2. Determine what information is missing, how to collect it
  - Separate questions that require research versus monitoring
  - Parse out responsibilities for collecting missing information (and find funding!)

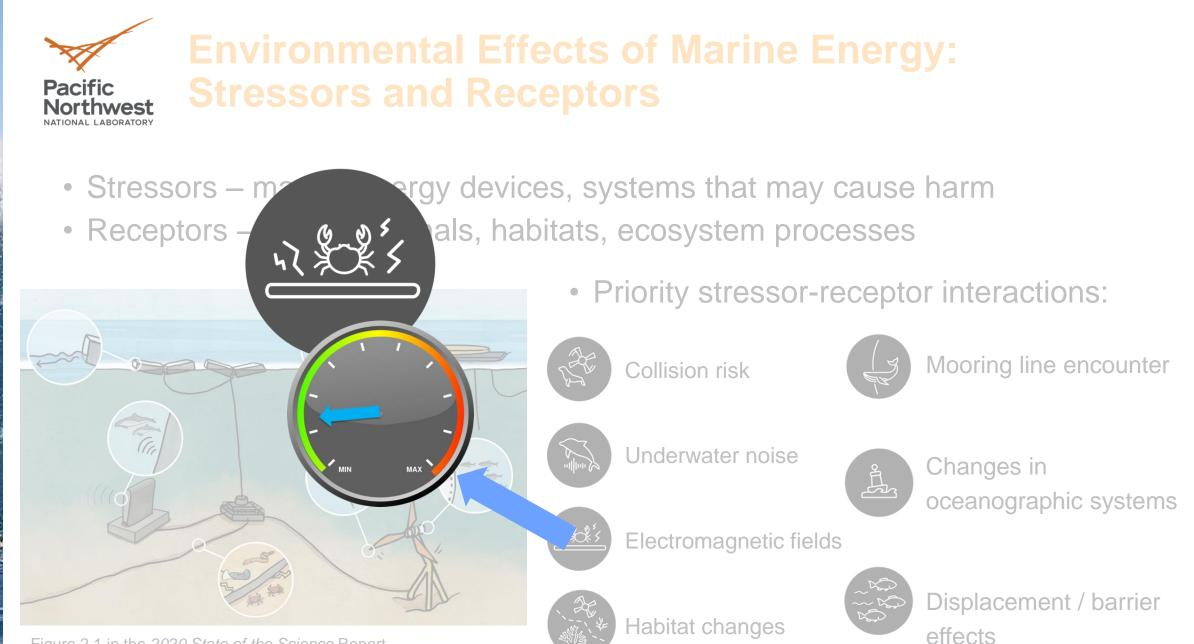


- Stressors marine energy devices, systems that may cause harm
- Receptors marine animals, habitats, ecosystem processes



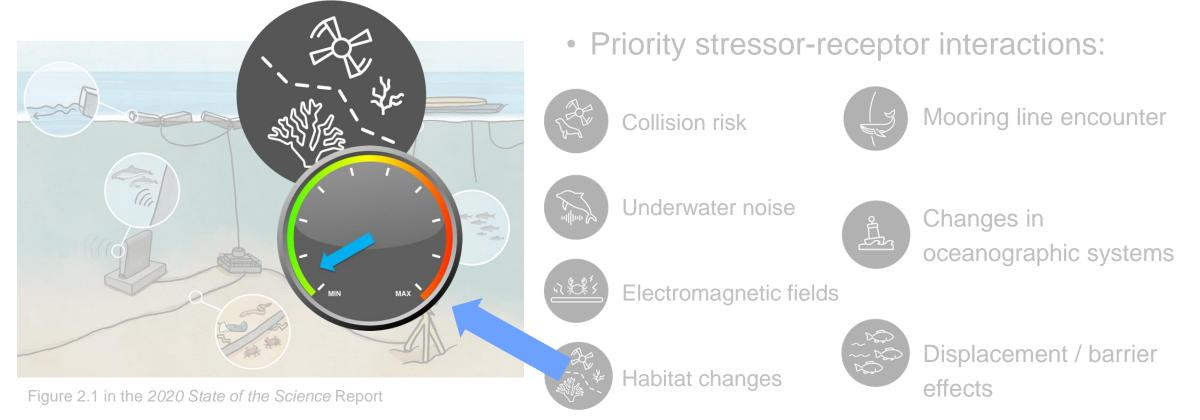


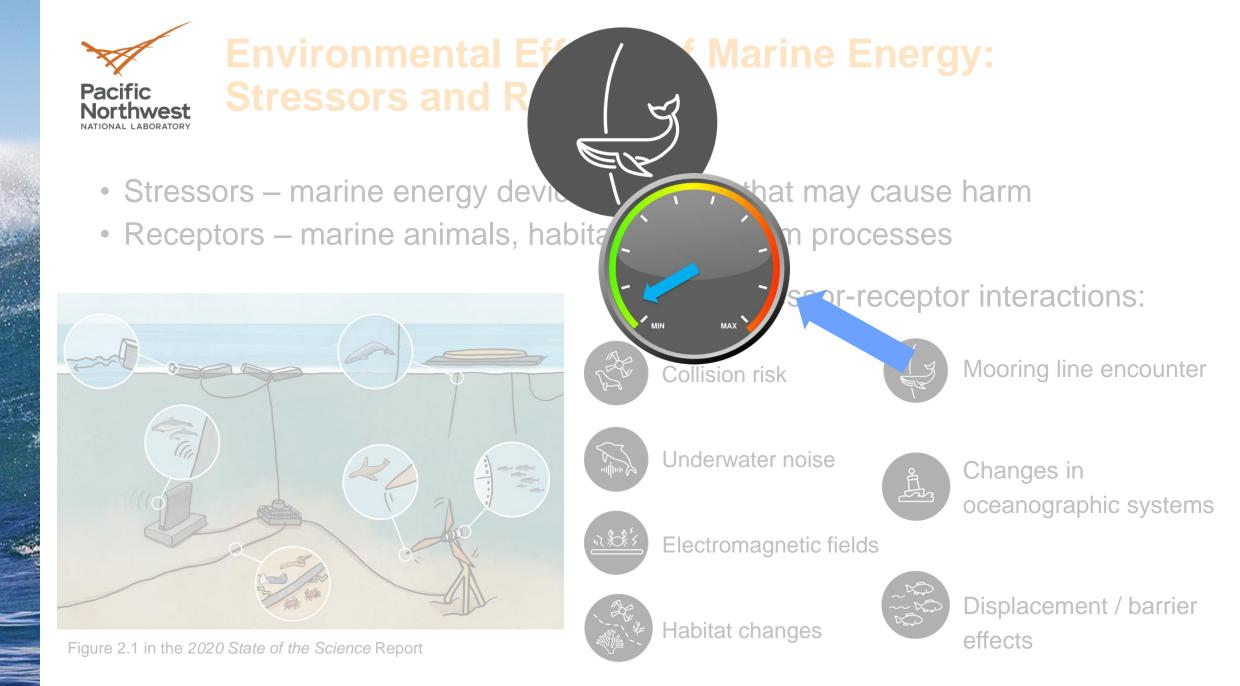


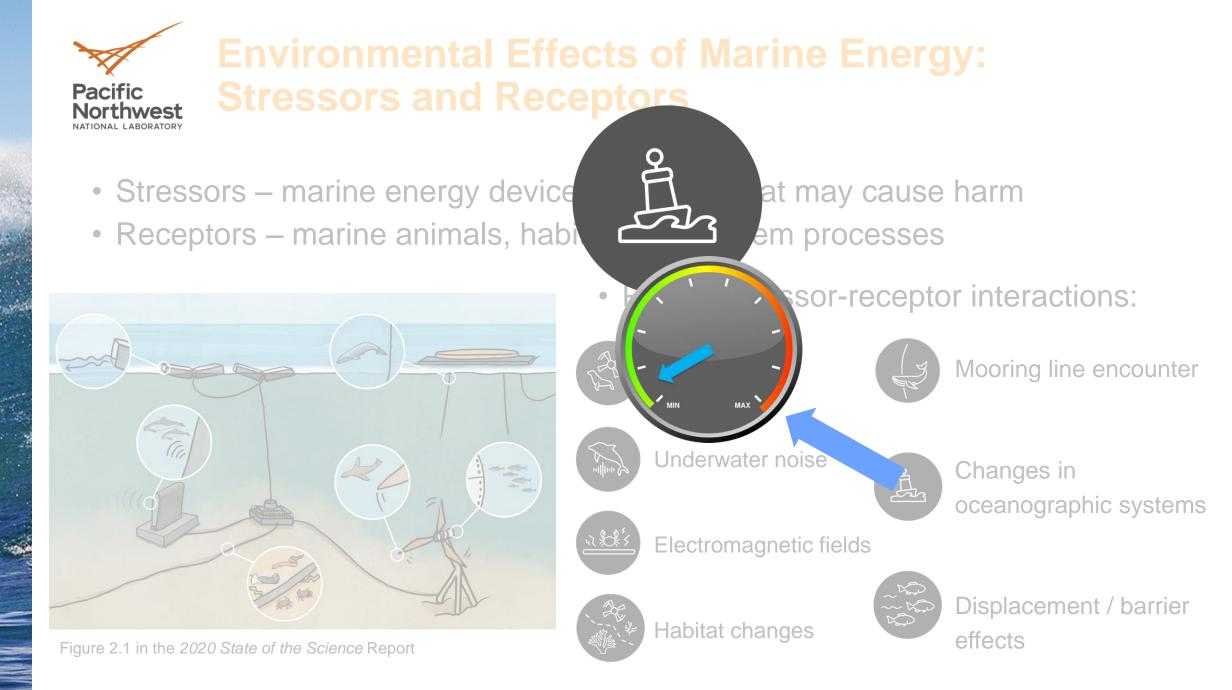


# Pacific Environmental Effects of Marine Energy: Northwest Stressors and Receptors

- Stressors marine energy devices, systems that may cause harm
- Receptors marine animals, habitats, ecosystem processes







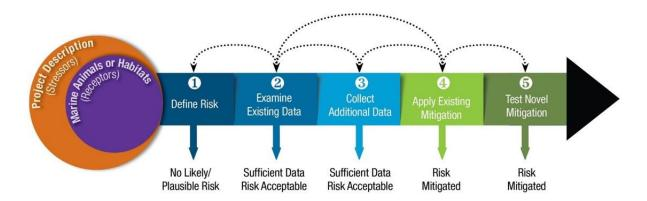


- Stressors marine energy devices, systems that may cause harm
- Receptors marine animals, habitats, ecosystem processes



## Pacific What needs to be done to apply what we know to permitting?

- Get existing info into the hands of regulators
- Special need to educate new regulators (lots turnover at agencies)
- Work towards systematic means of applying existing data to simply scoping of baseline and monitoring needs
- The Risk Retirement, Data Transferability, Guidance Document process we have developed under OES-Environmental is an example






https://tethys.pnnl.gov/riskretirement

- For certain interactions, potential risks need not be fully investigated for every project for small developments (1-4 devices)
- Rely on what is already known already permitted projects, research, or analogous industries
- A "retired risk" is not dead and can be revived in the future as more information becomes available for larger arrays
- Risk retirement does not replace or contradict any regulatory processes









## What else do we need to do to accelerate permitting and deployments?

- Community-wide agreement on priorities for environmental effects
  - (this has been done, lots)
- Determine which questions can be answered by targeted research projects
  - Give research community the problem
  - Fund research outside of developer budgets, at test centers, deployment sites
- Remaining monitoring questions:
  - Compliance monitoring on the project developer
  - Long term monitoring must be funded outside
  - Both must be question-driven, clear use of the data no wasted effort, time, or funds!
- Ensure environmental data collection for:
  - Every open water test
  - Pilot project
  - Deployment of a device including



### **Status of Risks**

Based on these efforts, the following risks are considered "retired" for small numbers of devices:



Habitat Change






Underwater Noise



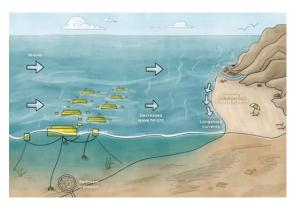


EMF





Changes in Oceanographic Systems







## **Thank You!**

#### Andrea Copping andrea.copping@pnnl.gov Pacific Northwest National Laboratory





R&D investments to support the commercialization of marine energy technologies

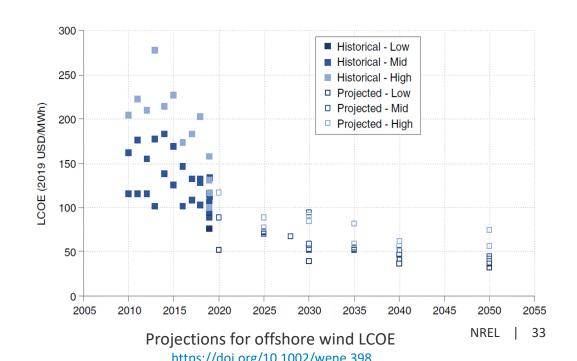
Michael Lawson NREL Marine Energy Lead

## An ambitious and accelerated R&D program is needed for marine energy to contribute to carbon reduction goals in the next decade

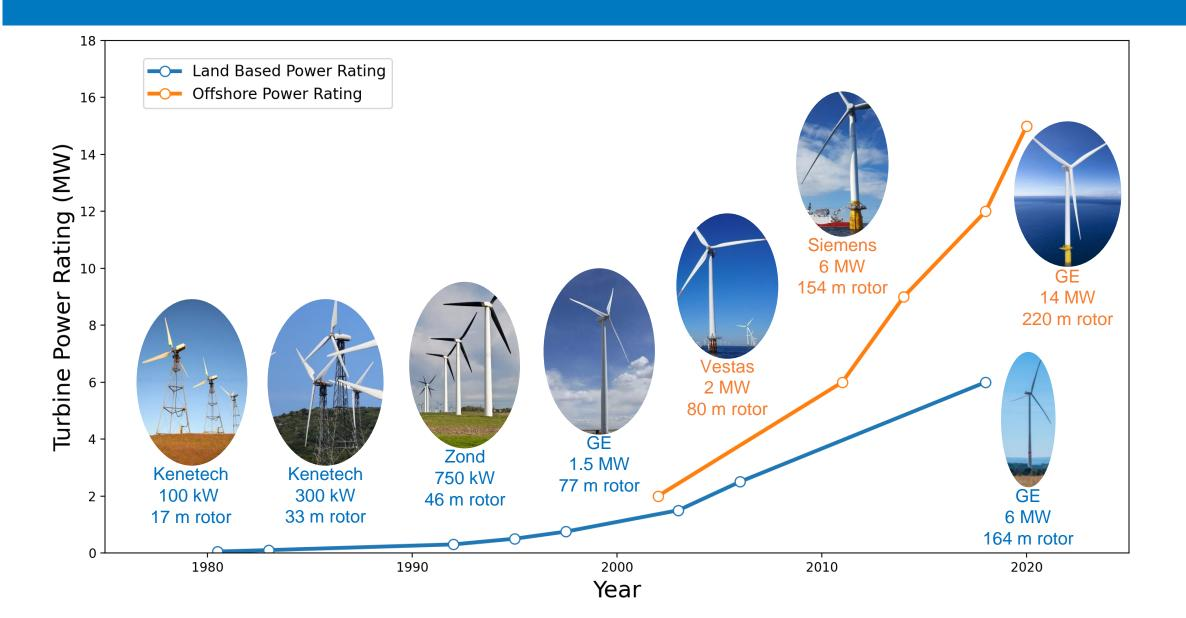
#### Today << 1 MW installed in the US

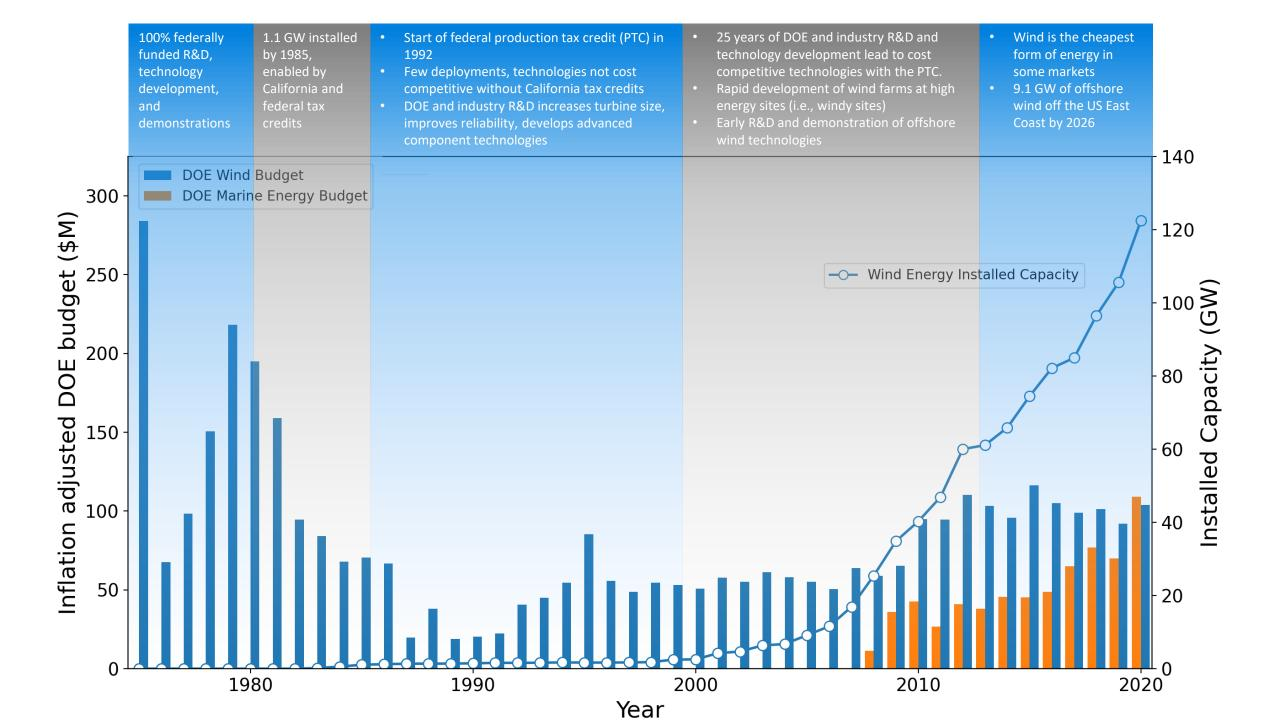
US deployment goals: 2030 – 500 MW (Marine Energy Council) 2035 – 1 GW (Marine Energy Council) 2050 – 50+ GW to support a net-zero carbon economy (presenter's suggestion)

- Offshore wind will likely set the market price for ocean-based electricity -> LCOE \$50-80 \$/MWh by 2035.
- To compete, ME must achieve cost parody or provide characteristics that strengthen the energy system
- Significant increases in R&D activities and investments are needed to achieve deployment goals

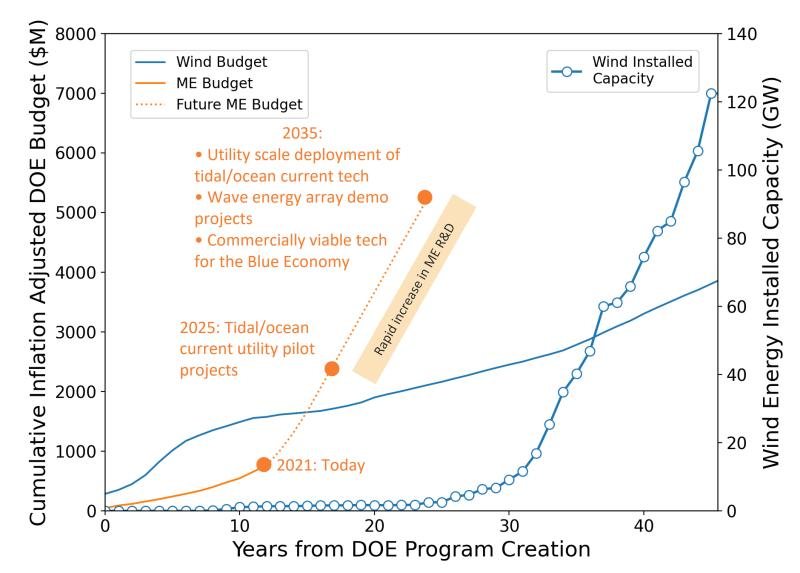


#### What can we learn from the wind energy sector?





## Increasing R&D activities and budgets <u>now</u> will enable marine energy to contribute to US energy needs by 2035



- A larger R&D budget is needed:
  - Budget is supporting 4 technologies (current, wave, OTEC) – wind had only 1
  - Complex marine environment compared to terrestrial technologies = expensive R&D
- If ME does not contribute by 2035, market penetration will become more challenging
- ME has attributes that complement other renewables and support the administration's decarbonization and energy justice goals

# There is more to this story and more work is needed to quantify the benefits of ME

- This presentation focused on utility scale technologies to support large scale decarbonization. There are meaningful "blue economy" contributions for ME as well!
- Development of renewable technologies is global effort that requires govt. and private sector support, with early-stage R&D typically driven by govt. funding – Herein, we only considered the US govt. funding component.
- The ME community needs to quantify ME's unique value proposition to justify large scale investment. For example:
  - What are the benefits of ME in high penetration renewable energy scenarios?
    - Baseload power, predictability, reliability, system resilience, supply chain, etc.
  - What are the relevant land use and view-scape benefits that ME provides?
  - What are the economic and energy justice benefits ME can provide?



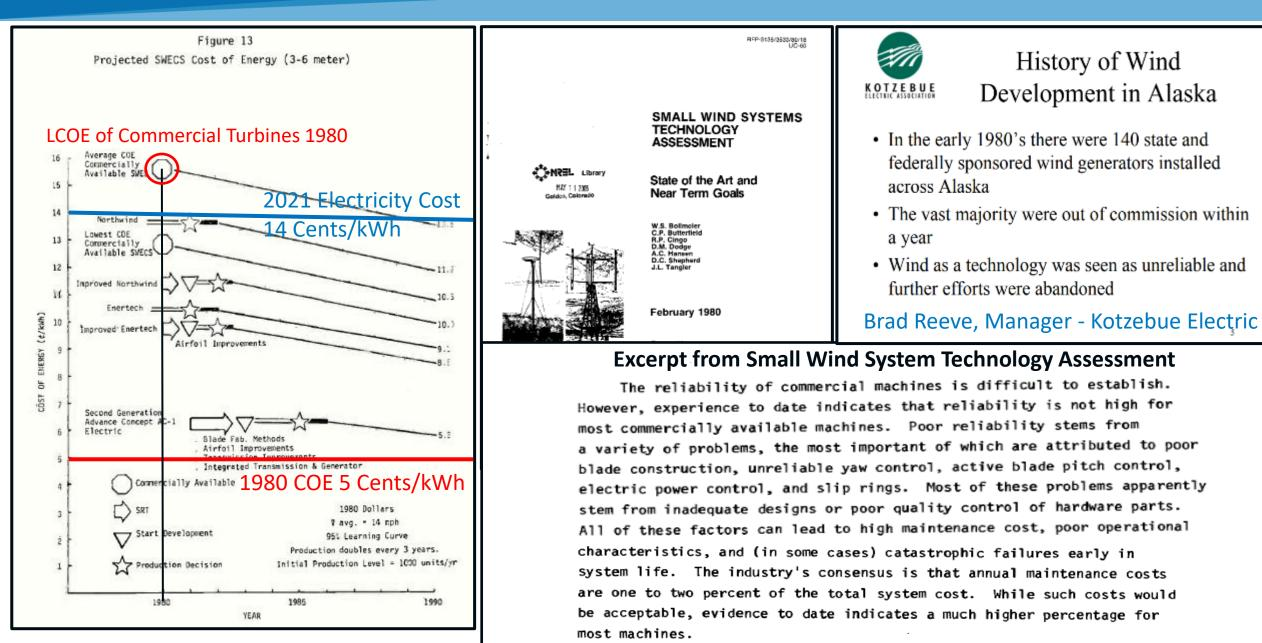
Early Non-grid Wind Energy Development Experience: Parallels for Powering the Blue Economy Bob Thresher, NREL Senior Research Fellow Emeritus October 19, 2021

#### **Guide to Commercially Available Wind Turbines in 1978**

Ref Co	WIND SYSTEMS LIBRARY	DED 003613633 78 3
		RFP 2836/3533/78/3
	A GUIDE TO COMMERCIALLY AVAILABLE WIND MAC	HINES
di.		NUME RATS
		LINBER
	April 3, 1978	
	Work Performed Under Contract No. EY-76-0-04-3533	
	The Wind Systems Program. Rickwell International	
	Rucky Flats Pizm Guiden, Colorado	
	ABBREAK	JAK 1 7 2005
		Golden, Colorado
	NAMES OF TAXABLE PARTY OF TAXABLE PARTY OF	A STREET, SANS
	and the second	
	U.C. Department of	Enoral
	U.S. Department of	Energy
	1533/78/3	

	North Wind Power
MODEL: Eagle 3 kW 110V	TYPE: Electrical
Manufacturer: North Wind Power Co., Inc. Address: P. O. Box 315 Warren, VT 05674 Contact: Don Nayer, President Telephone: (802) 496-2955	
PHYSICAL CHARACTERISTICS         Generic Description: Horizontal axis, propeller-type, up-wind.         Capture Area:       145.3 ft <sup>2</sup> , (13.5 m <sup>2</sup> )         Rotor Diameter:       13.6 ft, (4.14 m)         System Weight:       480 lbs, (218 kGs)         Rotor Weight:       70 lbs, (23 kGs)         Blade Naterials: Wood (Sitka spruce), fiberglass coated         Number of Blades: Three	T
OPERATIONAL CHARACTERISTICS Cut-In Mind Speed: 8 mph,( 3,6 m/s) Shut-Down Wind Speed: None Survival Wind Speed: 90 mph,( 40 m/s) RPM at Rated Output: 265 rpm @ 27 mph,( 10 m/s) Maximum RPM: 350 rpm @ 90 mph,( 40 m/s) Axial Thrust @ Rated Wind Speed: N.A. Maximum Axial Thrust: 300 lbs,( 1335 N )	MISCELLANEOUS Length of time machine has been in operation: Three years. Design Features: Low maintenence, high reliability, direct drive low speed generator.
Maximum Axial Infust: 300 105, (1335 N) Overspeed Control: Mechanical; variable pitch, activated by cintrifugal forces on blades. Yaw Control: No rate control, rotor aligned by tail. Generator/Alternator: Shunt wound, 110 VDC, self-excitation.	Warranty: One year - unconditional on generator and main components. Owners Manual: Available for \$3.00
Voltage Regulation: Available, reverse current protection. Mechanical Power Transmission: Direct drive, ratio - 1:1	Maintenance Schedule: Semi-annually: grease. Every three to five years: clean or replace brushes. Every five years: refinish blades.
PERFORMANCE CHARACTERISTICS Rated Output: 3 kW @ 27 mph.( 12.2 m/s) Maximum Output: 4.5 kW @ 90 mph.( 40.2 m/s) Test Procedures: Dynamometry, voltmeter and ammeter with tach (further information available upon request.) Data valid at SEa Level.	NOTES: Similar to machines manufactured by Jacobs Wind Electric which have been in operation over 40 years.

#### State-of-the-Art Assessment of Small Wind Energy Converters



#### **DOE - RFP High Reliability Project** | Phase 1 – 1978-79

#### North Wind Power Company, Inc Warren, Vermont


- 2 kW Development Prototype
- 5 m rotor Diameter
- Sitka Spruce Blades
- Tilt-up rotor power control
- Tip speed ratio 7.5
- Tail yaw control
- Fixed pitch
- Truss tower



North Wind 2 Kilowatt High Reliability Prototype (1980 Photo) Source: North Wind Power Company 2 - Kilowatt High Reliability Wind System Phase 1 – Design and Analysis Report. RFP-3310/1, July 1981

#### Mt. Newall, Antarctica

- Science Foundation Station project
- Repeater and Seismic monitoring station
- Power System
  - $_{\odot}~$  3.3 kW PV array
  - Diesel generator
  - $\circ$  HR3 wind turbine




#### NPS 100 – Artic Turbine Development SBIR (NASA) & CRADA (DOE)

#### Northern Power Systems

#### Barre, Vermont

- 100 kW
- Direct drive permanent magnet
- Variable speed
- 21-24 Meter diameter rotor
- Fiberglass blades
- Fixed pitch
- Yaw control
- Tubular tower
- Designed for –40C







#### **DOE - RFP Development Project Phase 1 – 1979-80**

#### **Enertech Corporation**

#### Norwich, Vermont

- 15 kW Development Prototype
- 44 foot rotor diameter
- Laminated wood blades
- Tip brakes for overspeed control
- Downwind
- Free yaw
- Fixed pitch
- Truss tower





Source: Enertech 15 kW Wind System Phase 1 Development Report RFP-3341/2, September 1981

Enertech 15 kW Wind System Prototype (1981 Photo)

Figure 53 Typical Operation in Wind Speeds Below 11 m/s (Good Alignment)

#### **Remote Communities in Northern Alaska**

Wales, Alaska ~ 2002

- 80kW average load with 2 AOC 15/50 wind turbines
- Short term battery storage with rotary converter
- Resistive loads used for heating and hot water
- Operation with all diesels turned off
- Problems with maintenance and operation
- AVAC, KEA and NREL
- https://www.nrel.gov/docs/fy02osti/31755.pdf

#### Kozebue, Alaska

The first turbines to be installed were three Atlantic Orient Corporation (AOC) 15/50, 50-kW wind turbines on lattice towers on a location south of the main town and airstrip. Since that time, the wind farm has grown to an installed capacity of 915 kW comprised of 17 turbines: 15 AOC 15/50 or Entegrity EW50 (50 kW); one remanufactured Vestas V17 (65 kW); and one Northern Power Systems Northwind 100/19 (100 kW) wind turbine.

https://www.youtube.com/watch?v=4xna4-PSIUU



#### **Summary Message**

- Non-grid energy users can provide early adopter markets for ocean energy technologies due the higher energy costs
- High-force, low-speed energy generation concepts can be designed to be cost effective in these markets
- Innovation, design evolution, and concept refinements are less costly at smaller scales
- Prototypes units can and should be built and rigorously reliability tested prior to deployment in a remote location
- Non-grid energy users expect a reliable power system that is customized, installed, and maintained to meet their needs
- Scaling small devices to enter the bulk utility market is possible, but concepts need to be adapted, redesigned and tested
   www.nrel.gov

## Thank you!

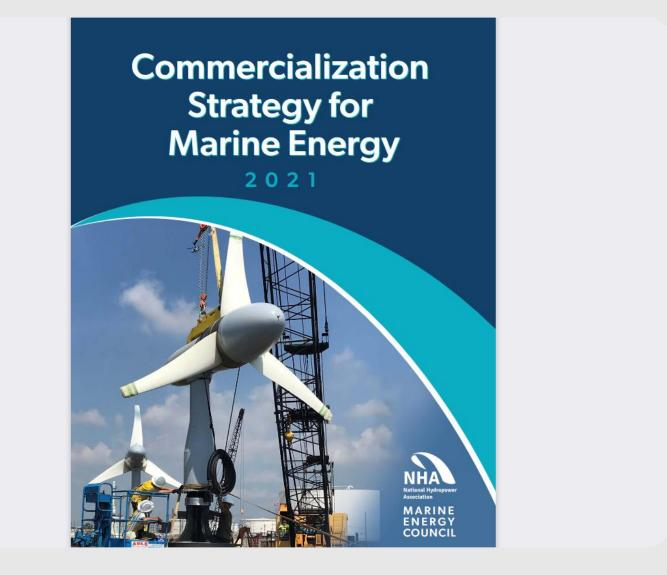
NATIONAL RENEWABLE ENERGY LABORATORY

NREL is a national laboratory of the U.S. Department of Energy, Office of Energy Efficiency and Renewable Energy, operated by the Alliance for Sustainable Energy, LLC.



## BREAK Please return at 2:30 PM







## **Deployment Targets**

U.S. marine energy technology deployments of at least:

- 50 MW by 2025
- 500 MW by 2030
- 1GW by 2035



### Federal Actions to Accelerate Marine Energy Deployment

- I. System Design, Fabrication, and Demonstration
- 2. Fostering Distributed Generation Capabilities
- 3. Emerging Opportunities for Off-Grid Power
- 4. Foundational Research and Engineering Assistance
- 5. Testing Infrastructure and Validation Support
- 6. Financial Incentives for Deployment
- 7. Leveraging International Experience and Standards
- 8. Streamlining Permitting and Reducing Regulatory Barriers
- 9. Workforce Development
- 10. Federal Planning, Staffing, and Industry Engagement



### **Breakout 1: PATHWAY TO WHERE?**

51

U.S. marine energy technology deployments of at least:

- 50 MW by 2025
- 500 MW by 2030
- 1 GW by 2035

#### **Breakout Questions:**

- Are targets correct?
- Are the 10 actions correct?
- What needs to change to get endorsement?

#### Federal Actions to Accelerate Marine Energy Deployment:

- . System Design, Fabrication, and Demonstration
- 2. Fostering Distributed Generation Capabilities
- **3.** Emerging Opportunities for Off-Grid Power
- 4. Foundational Research and Engineering Assistance
- 5. Testing Infrastructure and Validation Support
- 6. Financial Incentives for Deployment
- 7. Leveraging International Experience and Standards
- 8. Streamlining Permitting and Reducing Regulatory Barriers
- 9. Workforce Development
- **10.** Federal Planning, Staffing, and Industry Engagement



### **Federal Actions to Accelerate Marine Energy Deployment**

- System Design, Fabrication, and Demonstration Increased funding to support research, design advancement, testing, and validation of marine energy systems, sub-systems, and components. These innovation efforts are critical to increasing demonstration and deployment opportunities and reducing overall Levelized Cost of Energy (LCOE).
- 2. Fostering Distributed Generation Capabilities New investments related to identifying and initiating infrastructure upgrades are needed to support high-value, near-term distributed market generation opportunities at scale for marine energy.
- Emerging Opportunities for Off-Grid Power Increased funding for the DOE "Powering the Blue Economy" initiative, which will expand the near-term commercial value of power generated by marine energy devices and related services.
- 4. Foundational Research and Engineering Assistance Expansion of the research, engineering support, and workforce development activities underway at university-based National Marine Energy Centers, the National Labs, and other qualified non-profit institutions.
- 5. Testing Infrastructure and Validation Support Additional funding to expand existing and establish new testing infrastructure (including grid connection and deployment equipment) for marine energy devices along with support for technology validation activities.



### **Federal Actions to Accelerate Marine Energy Deployment**

- 6. Financial Incentives for Deployment Implementation of an aggressive and innovative incentive regime that facilitates rapid development and deployment of marine energy technologies and related services.
- 7. Leveraging International Experience and Standards Increased Federal agency coordination and stakeholder education related to global lessons learned on technology innovation, deployments, and environmental interactions. The U.S. must also continue to support development and usage of global technology standards and certifications which will provide confidence to customers and financial markets.
- 8. Streamlining Permitting and Reducing Regulatory Barriers A clear, timely, and predictable regulatory framework is required for siting and permitting marine energy testing and demonstration projects.
- 9. Workforce Development Increased funding for programs that build a strong, diverse, and inclusive marine energy workforce.
- 10. Federal Planning, Staffing, and Industry Engagement The programs and investments outlined above must be informed by the needs of the domestic marine energy sector to sustain and accelerate a long-term approach to commercialization efforts.



Where Waterpower Moves Forward | Powered by NHA

# NHA-MEC Industry Priorities Working Group

Summary and Survey Results



## History

- NHA-MEC established Industry Priorities Working Group (IP WG)
  - Co-Chairs Tim Mundon (Oscilla Power) and Jonathan Colby (Verdant Power)
- Good participation and membership
  - 4 wave developers
  - 2 tidal developers
  - POET & UW
- Monthly meetings
- Agreed on Vision and Scope
- Conducted a survey with IP WG members to prioritize needs



## **IP WG: Vision**

- 1. Support the NHA-MEC in providing a common voice and platform regarding the needs of the Marine Energy industry in the US.
- 2. Provide direct feedback to the NHA-MEC regarding technical areas for funding and/or clear gaps in knowledge.
- 3. Identify common priorities for technology developers across the range of Marine Energy resources.



## **IP WG: Scope**

- I. Report to NHA-MEC
- 2. Develop position papers
- 3. Provide prioritized lists of funding and research areas of interest
- 4. Survey industry members regularly regarding priority areas
- 5. Maintain a broad range of industry stakeholders on the Working Group as best possible



## **Priorities Survey Results – HIGHEST PRIORITY**

- 1. Continued support of processes that will retire environmental risk
- 2. Export cables; Anchoring; Mooring
- 3. Controls/Power Take-off optimization
- 4. Installation, Operation, Maintenance
- 5. Standards supported and based development of MEC's suitable for the utility-scale market



## **Priorities Survey Results – MEDIUM PRIORITY**

- 1. Health monitoring of dynamic elements including predictive maintenance
- 2. Non-electrical applications such as direct desalination
- 3. Manufacturing
- 4. Personnel/electrical safety
- 5. Power aggregation of multiple MEC



## **Priorities Survey Results – LOWER PRIORITY**

- 1. Basic Research
- 2. Circular economy
- 3. Advanced materials development
- 4. Alternative power carriers to eliminate the export cable
- 5. Technology Qualification at earlier TRL
- 6. Array testing facilities
- 7. Data Issues
- 8. Hybrid systems



## Scale Considerations – Definitions for Discussion

Micro-scale: MEC for powering isolated oceanographic instrumentation or similar.

Community-scale: MEC that could be installed individually to support a facility or community (may or may not be grid-connected)

Utility-scale: MEC that are intended to be installed in arrays to provide commodity power to a distribution network (i.e., implies grid-connected).



### Breakout 2: HOW DO WE GET THERE?

#### Priorities Survey Results – HIGHEST PRIORITY:

- 1. Continued support of processes that will retire environmental risk
- 2. Export cables; Anchoring; Mooring
- 3. Controls/Power Take-off optimization
- 4. Installation, Operation, Maintenance
- 5. Standards supported and based development of MEC's suitable for the utility-scale market

Priorities Survey Results - MEDIUM PRIORITY

- I. Health monitoring of dynamic elements including predictive maintenance
- 2. Non-electrical applications such as direct desalination
- 3. Manufacturing
- 4. Personnel/electrical safety
- 5. Power aggregation of multiple MEC

#### Priorities Survey Results – LOWER PRIORITY

- 1. Basic Research
- 2. Circular economy
- 3. Advanced materials development
- 4. Alternative power carriers to eliminate the export cable
- 5. Technology Qualification at earlier TRL
- 6. Array testing facilities
- 7. Data Issues
- 8. Hybrid systems

#### **Breakout Questions:**

- Are the top priorities the right ones?
- What are we missing?



## Thank you

# Join the Marine Energy Council Contact Luciana Ciocci at Luciana@hydro.org